# Quiet-Duct Conic-Flow® Silencers

# Section 15000 Specifications

#### 1.01 General

A. Furnish and install "Conic-Flow" (tubular) silencers of the types and sizes shown on the plans and/or listed in the schedule. Silencers shall be the product of IAC Acoustics. Any specification change must be submitted in writing and approved by the Architect/Engineer, in writing, at least 10 days prior to the bid due-date.

#### 2.01 Materials

**A.** Outer casings of tubular silencers shall be made of type #G-90 lock-former-quality galvanized steel in the following gauges:

| Outside<br>Diamer, In. | Metal Gauge | Outside<br>Diameter, In. Metal Ga |    |  |  |
|------------------------|-------------|-----------------------------------|----|--|--|
| 12-36                  | 22          | 38-60                             | 18 |  |  |

- **B.** Interior construction of tubular silencers shall be compatible with the respective outside casing.
- C. Filler material shall be inorganic glass fiber of a proper density to obtain the specified acoustic performance and be packed under not less than 5% compression to eliminate voids due to vibration and settling. Material shall be inert, vermin- and moisture-proof.
- D. Combustion ratings for the silencer acoustic fill shall be not greater than the following when tested to ASTM E 84, NFPA Standard 255, or UL No. 723:

| Flamespread Classification | 20 |
|----------------------------|----|
| Smoke Development Rating   | 20 |

#### 3.01 Construction

- A. Units shall be constructed in accordance with the ASHRAE Guide recommendations for high pressure duct work. Seams shall be lock formed and mastic filled. Rectangular casing seams shall be in the corners of the silencer shell to provide maximum unit strength and rigidity. Interior partitions shall be fabricated from single-piece, margin-perforated sheets and shall have die-formed entrance and exit shapes so as to provide the maximum aerodynamic efficiency and minimum self-noise characteristics in the sound attenuator. Blunt noses or squared off partitions will not be accepted.
- **B.** Interior partitions for tubular silencers shall be secured with galvanized steel radial mounting brackets welded to the partition and the outer casing. The radial brackets shall be installed full length and at 120 degree angles to each other to assure uniform spacing for consistent aerodynamic and acoustic performance.
- C. Sound attenuating units shall not fail structurally when subjected to a differential air pressure of 8 inches water gauge from inside to outside the casing. Airtight construction shall be provided by use of a duct sealing compound on the job-site material and labor furnished by the contractor.

#### 4.01 Acoustic Performance

A. All silencer ratings shall be determined in a duct-to-reverberant room test facility which provides for airflow in both directions through the test silencer in accordance with ASTM Specification E477-99. The test facility shall be NVLAP accredited for the ASTM E477-99 test standard. Data from a non-accredited laboratory will not be acceptable. The test set-up and procedure shall be such that all effects due to end reflection, directivity, flanking transmission, standing waves and test chamber sound absorption are eliminated.

Acoustic ratings shall include Dynamic Insertion Loss (DIL) and Self-Noise (SN) Power Levels both for FORWARD FLOW (air and noise in same direction) and REVERSE FLOW (air and noise in opposite directions) with airflow of at least 2000 fpm entering face velocity. Data for rectangular and tubular type silencers shall be presented for tests conducted using silencers no smaller than the following cross-sections:

Rectangular, inch: 24 x 24, 24 x 30, or 24 x 36 Tubular, inch: 12, 24, 36 and 48

#### 5.01 Aerodynamic Performance

A. Static pressure loss of silencers shall not exceed those listed in the silencer schedule as the airflow indicates. Airflow measurements shall be made in accordance with ASTM specification E477-99 and applicable portions of ASME, AMCA, and ADC airflow test codes. Tests shall be reported on the identical units for which acoustic data is presented.

#### 6.01 Certification

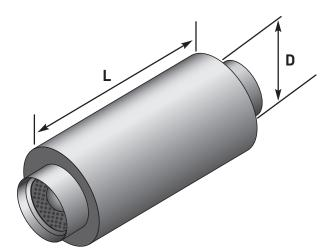
A. With submittals, the manufacturer shall supply certified test data on Dynamic Insertion Loss, Self-Noise Power Levels, and Aerodynamic Performance for Reverse and Forward Flow test conditions. Test data shall be for a standard product. All rating tests shall be conducted in the same facility, shall utilize the same silencer, and shall be open to inspection upon request from the Architect/Engineer.

#### 7.01 Duct Transitions

**A.** When transitions are required to adapt silencer dimensions to connecting duct work they shall be furnished by the installing contractor.

# **Low Frequency Conic-Flow® Silencers**Type: FCS

# Forward & Reverse Flow Ratings



The IAC Type FCS Conic-Flow Silencers have been rated with procedures certified in accordance with applicable portions of ASTM E477. All Dynamic Insertion Loss and Self-Noise Acoustic Performance Data were obtained in IAC's Aero-Acoustic Laboratory using the duct-to-room reverberant test facility with air flowing through the silencers.

### **Designating Silencers**

Model: 12 FCS 36

Type: FCS Diameter: 12" Length: 36"

Table I: Dynamic Insertion Loss (DIL) Ratings: Forward (+)/Reverse (-) Flow

|           | Octave Band        | 1  | 2   | 3   | 4         | 5          | 6    | 7  | 8  |
|-----------|--------------------|----|-----|-----|-----------|------------|------|----|----|
| IAC Model | Hz                 | 63 | 125 | 250 | 500       | 1K         | 2K   | 4K | 8K |
|           | Face Velocity, fpm |    |     | Dyn | amic Inse | rtion Loss | , dB |    |    |
|           | -4000              | 10 | 18  | 29  | 42        | 40         | 35   | 31 | 21 |
|           | -2000              | 10 | 17  | 27  | 39        | 38         | 35   | 32 | 26 |
| 12FCS     | 0                  | 10 | 16  | 26  | 36        | 36         | 36   | 33 | 26 |
|           | 2000               | 9  | 14  | 24  | 33        | 34         | 37   | 34 | 27 |
|           | 4000               | 8  | 12  | 22  | 29        | 33         | 39   | 35 | 27 |
|           | -4000              | 10 | 18  | 31  | 41        | 42         | 35   | 21 | 15 |
|           | -2000              | 10 | 16  | 29  | 38        | 40         | 35   | 22 | 17 |
| 24FCS     | 0                  | 9  | 15  | 27  | 36        | 38         | 36   | 22 | 18 |
|           | 2000               | 8  | 13  | 25  | 32        | 37         | 35   | 23 | 19 |
|           | 4000               | 7  | 12  | 23  | 29        | 35         | 35   | 23 | 20 |
|           | -4000              | 12 | 21  | 35  | 41        | 40         | 27   | 19 | 14 |
|           | -2000              | 11 | 20  | 33  | 38        | 39         | 27   | 21 | 14 |
| 36FCS     | 0                  | 10 | 18  | 31  | 37        | 38         | 27   | 22 | 15 |
|           | 2000               | 9  | 16  | 29  | 35        | 36         | 28   | 23 | 16 |
|           | 4000               | 8  | 14  | 27  | 33        | 34         | 28   | 24 | 17 |
|           | -4000              | 15 | 25  | 39  | 41        | 37         | 23   | 15 | 11 |
|           | -2000              | 13 | 22  | 37  | 39        | 36         | 23   | 17 | 12 |
| 48FCS     | 0                  | 12 | 20  | 35  | 37        | 36         | 24   | 19 | 16 |
|           | 2000               | 10 | 18  | 33  | 35        | 35         | 24   | 20 | 16 |
|           | 4000               | 9  | 16  | 30  | 34        | 35         | 25   | 21 | 17 |
|           | -4000              | 18 | 30  | 43  | 41        | 35         | 16   | 12 | 10 |
|           | -2000              | 16 | 27  | 41  | 40        | 34         | 17   | 13 | 11 |
| 60FCS     | 0                  | 14 | 25  | 39  | 39        | 33         | 19   | 15 | 13 |
|           | 2000               | 12 | 22  | 37  | 37        | 33         | 20   | 16 | 15 |
|           | 4000               | 10 | 20  | 34  | 35        | 33         | 22   | 18 | 16 |



|       | Duct Diameter, Inches   | 12  | 14  | 16  | 18  | 20  | 22  | 24   | 26   |
|-------|-------------------------|-----|-----|-----|-----|-----|-----|------|------|
| Model | Silencer Length, Inches | 36  | 36  | 36  | 36  | 40  | 44  | 48   | 52   |
| FCS   | Weight, lb.             | 99  | 111 | 132 | 149 | 168 | 188 | 208  | 234  |
|       |                         |     |     |     |     |     |     |      |      |
| M     | Duct Diameter, Inches   | 28  | 30  | 32  | 36  | 40  | 44  | 48   | 60   |
| Model | Silencer Length, Inches | 56  | 60  | 64  | 72  | 80  | 88  | 96   | 120  |
| FCS   | Weight, lb.             | 255 | 374 | 495 | 600 | 746 | 951 | 1140 | 1873 |

#### Table III: Aerodynamic Performance

| IAC Model                      | L/Ft         |      | Static Pressure Drop, i.w.g. |      |      |      |      |      |      |      |      |      |      |      |      |      |      |
|--------------------------------|--------------|------|------------------------------|------|------|------|------|------|------|------|------|------|------|------|------|------|------|
| FCS                            | All<br>Sizes | 0.04 | 0.06                         | 0.07 | 0.10 | 0.12 | 0.15 | 0.19 | 0.22 | 0.26 | 0.30 | 0.34 | 0.39 | 0.44 | 0.50 | 0.55 | 0.61 |
| Silencer Face<br>Velocity, fpm |              | 1000 | 1200                         | 1400 | 1600 | 1800 | 2000 | 2200 | 2400 | 2600 | 2800 | 3000 | 3200 | 3400 | 3600 | 3800 | 4000 |

### Table IV: Self-Noise Power Levels, dB re: 10-12 Watts

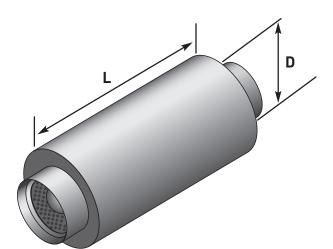
|             | Octave Band                 | 1  | 2   | 3   | 4   | 5  | 6  | 7  | 8  |
|-------------|-----------------------------|----|-----|-----|-----|----|----|----|----|
| IAC Model   | Hz                          | 63 | 125 | 250 | 500 | 1K | 2K | 4K | 8K |
|             | Silencer Face Velocity, fpm |    |     |     |     |    |    |    |    |
|             | -3000                       | 57 | 58  | 58  | 57  | 56 | 57 | 56 | 52 |
|             | -2000                       | 50 | 49  | 51  | 49  | 46 | 47 | 45 | 39 |
| FCS         | -1000                       | 38 | 34  | 39  | 35  | 29 | 30 | 26 | 20 |
| (all sizes) | 1000                        | 44 | 43  | 37  | 37  | 38 | 38 | 20 | 20 |
|             | 2000                        | 56 | 54  | 50  | 50  | 50 | 50 | 41 | 31 |
|             | 3000                        | 63 | 60  | 57  | 57  | 57 | 57 | 53 | 47 |

<sup>(+)</sup> Forward Flow / (-) Reverse Flow. Aero-acoustic performance data based on NVLAP accredited laboratory tests conducted in strict accordance with ASTM E477-99.

- Silencer Face Area is the cross-sectional area at the silencer entrance
- Face Velocity is the CFM of airflow divided by the Face Area (in sq. ft.)
- Pressure Drop for any velocity can be calculated from this equation:
   PD = (Actual FV/Catalog FV)2 x (Catalog PD)
- Self Noise values shown are for a four-square-foot face area silencer
- For each doubling of the face area add 3 dB to the self-noise values listed
- For each halving of the face area subtract 3 dB from the self-noise values listed
- Weights and measures are listed for limited number of available sizes

# Low Frequency Conic-Flow® Silencers Type: FCL

# Forward & Reverse Flow Ratings



The IAC Type FCL Conic-Flow Silencers have been rated with procedures certified in accordance with applicable portions of ASTM E477. All Dynamic Insertion Loss and Self-Noise Acoustic Performance Data were obtained in IAC's Aero-Acoustic Laboratory using the duct-to-room reverberant test facility with air flowing through the silencers.

### **Designating Silencers**

Model: 12 FCL 36

Type: FCL Diameter: 12" Length: 36"

Table I: Dynamic Insertion Loss (DIL) Ratings: Forward (+)/Reverse (-) Flow

|           | Octave Band        | 1  | 2   | 3   | 4         | 5          | 6    | 7  | 8  |
|-----------|--------------------|----|-----|-----|-----------|------------|------|----|----|
| IAC Model | Hz                 | 63 | 125 | 250 | 500       | 1K         | 2K   | 4K | 8K |
|           | Face Velocity, fpm |    |     | Dyn | amic Inse | rtion Loss | , dB |    |    |
|           | -4000              | 8  | 17  | 25  | 30        | 35         | 34   | 23 | 18 |
|           | -2000              | 8  | 16  | 23  | 29        | 34         | 34   | 25 | 19 |
| 12FCL     | 0                  | 8  | 15  | 22  | 27        | 33         | 31   | 26 | 21 |
|           | 2000               | 8  | 14  | 20  | 25        | 32         | 27   | 26 | 23 |
|           | 4000               | 7  | 12  | 18  | 23        | 31         | 29   | 27 | 23 |
|           | -4000              | 9  | 16  | 26  | 31        | 35         | 21   | 15 | 12 |
|           | -2000              | 9  | 15  | 24  | 29        | 33         | 21   | 16 | 13 |
| 24FCL     | 0                  | 8  | 14  | 23  | 28        | 34         | 23   | 19 | 15 |
|           | 2000               | 7  | 13  | 21  | 26        | 34         | 25   | 21 | 16 |
|           | 4000               | 6  | 12  | 20  | 24        | 32         | 25   | 21 | 17 |
|           | -4000              | 11 | 20  | 29  | 33        | 30         | 20   | 17 | 12 |
|           | -2000              | 10 | 19  | 28  | 33        | 29         | 21   | 18 | 13 |
| 36FCL     | 0                  | 9  | 17  | 26  | 32        | 29         | 23   | 19 | 15 |
|           | 2000               | 8  | 15  | 24  | 31        | 29         | 25   | 20 | 16 |
|           | 4000               | 7  | 13  | 22  | 30        | 28         | 25   | 20 | 16 |
|           | -4000              | 12 | 22  | 33  | 37        | 30         | 17   | 13 | 11 |
|           | -2000              | 12 | 20  | 31  | 36        | 30         | 18   | 15 | 13 |
| 48FCL     | 0                  | 11 | 19  | 29  | 35        | 30         | 20   | 17 | 15 |
|           | 2000               | 9  | 17  | 27  | 33        | 29         | 22   | 18 | 16 |
|           | 4000               | 9  | 16  | 24  | 32        | 28         | 23   | 18 | 17 |
|           | -4000              | 15 | 26  | 36  | 38        | 29         | 15   | 11 | 10 |
|           | -2000              | 14 | 24  | 34  | 37        | 29         | 16   | 12 | 11 |
| 60FCL     | 0                  | 13 | 22  | 33  | 36        | 28         | 19   | 15 | 14 |
|           | 2000               | 11 | 20  | 31  | 35        | 27         | 21   | 17 | 16 |
|           | 4000               | 10 | 18  | 28  | 35        | 26         | 20   | 17 | 17 |



|       | Duct Diameter, Inches   | 12  | 14  | 16  | 18  | 20  | 22  | 24   | 26   |
|-------|-------------------------|-----|-----|-----|-----|-----|-----|------|------|
| Model | Silencer Length, Inches | 36  | 36  | 36  | 36  | 40  | 44  | 48   | 52   |
| FCL   | Weight, lb.             | 99  | 111 | 132 | 149 | 168 | 188 | 208  | 234  |
|       |                         |     |     |     |     |     |     |      |      |
| Madal | Duct Diameter, Inches   | 28  | 30  | 32  | 36  | 40  | 44  | 48   | 60   |
| Model | Silencer Length, Inches | 56  | 60  | 64  | 72  | 80  | 88  | 96   | 120  |
| FCL   | Weight, lb.             | 255 | 374 | 495 | 600 | 746 | 951 | 1140 | 1873 |

#### Table III: Aerodynamic Performance

| IAC Model                      | L/Ft         |      | Static Pressure Drop, i.w.g. |      |      |      |      |      |      |      |      |      |      |      |      |      |      |
|--------------------------------|--------------|------|------------------------------|------|------|------|------|------|------|------|------|------|------|------|------|------|------|
| FCL                            | All<br>Sizes | 0.05 | 0.06                         | 0.07 | 0.08 | 0.10 | 0.11 | 0.13 | 0.14 | 0.16 | 0.18 | 0.20 | 0.22 | 0.24 | 0.26 | 0.29 | 0.31 |
| Silencer Face<br>Velocity, fpm |              | 2000 | 2200                         | 2400 | 2600 | 2800 | 3000 | 3200 | 3400 | 3600 | 3800 | 4000 | 4200 | 4400 | 4600 | 4800 | 5000 |

### Table IV: Self-Noise Power Levels, dB re: 10-12 Watts

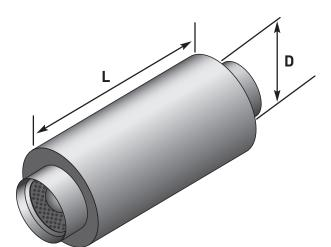
|             | Octave Band                 | 1  | 2   | 3   | 4   | 5  | 6  | 7  | 8  |
|-------------|-----------------------------|----|-----|-----|-----|----|----|----|----|
| IAC Model   | Hz                          | 63 | 125 | 250 | 500 | 1K | 2K | 4K | 8K |
|             | Silencer Face Velocity, fpm |    |     |     |     |    |    |    |    |
|             | -3000                       | 56 | 56  | 55  | 56  | 55 | 55 | 50 | 45 |
|             | -2000                       | 47 | 47  | 47  | 47  | 45 | 45 | 37 | 29 |
| FCS         | -1000                       | 31 | 32  | 32  | 31  | 30 | 30 | 20 | 20 |
| (all sizes) | 1000                        | 39 | 35  | 32  | 32  | 30 | 25 | 20 | 20 |
|             | 2000                        | 52 | 48  | 46  | 46  | 45 | 42 | 39 | 25 |
|             | 3000                        | 60 | 56  | 54  | 54  | 53 | 52 | 50 | 40 |

<sup>(+)</sup> Forward Flow / (-) Reverse Flow. Aero-acoustic performance data based on NVLAP accredited laboratory tests conducted in strict accordance with ASTM E477-99.

- Silencer Face Area is the cross-sectional area at the silencer entrance
- Face Velocity is the CFM of airflow divided by the Face Area (in sq. ft.)
- Pressure Drop for any velocity can be calculated from this equation:
   PD = (Actual FV/Catalog FV)2 x (Catalog PD)
- Self Noise values shown are for a four-square-foot face area silencer
- For each doubling of the face area add 3 dB to the self-noise values listed
- For each halving of the face area subtract 3 dB from the self-noise values listed
- Weights and measures are listed for limited number of available sizes

# Low Frequency Conic-Flow® Silencers Type: CS

# Forward & Reverse Flow Ratings



The IAC Type CS Conic-Flow Silencers have been rated with procedures certified in accordance with applicable portions of ASTM E477. All Dynamic Insertion Loss and Self-Noise Acoustic Performance Data were obtained in IAC's Aero-Acoustic Laboratory using the duct-to-room reverberant test facility with air flowing through the silencers.

### **Designating Silencers**

**Model:** 12 CS 36

Type: CS Diameter: 12" Length: 36"

Table I: Dynamic Insertion Loss (DIL) Ratings: Forward (+)/Reverse (-) Flow

|           | Octave Band        | 1  | 2   | 3   | 4         | 5          | 6    | 7  | 8  |
|-----------|--------------------|----|-----|-----|-----------|------------|------|----|----|
| IAC Model | Hz                 | 63 | 125 | 250 | 500       | 1K         | 2K   | 4K | 8K |
|           | Face Velocity, fpm |    |     | Dyn | amic Inse | rtion Loss | , dB |    |    |
|           | -4000              | 9  | 13  | 22  | 32        | 36         | 35   | 31 | 21 |
|           | -2000              | 7  | 10  | 19  | 31        | 34         | 35   | 32 | 26 |
| 12CS      | 0                  | 6  | 10  | 18  | 31        | 34         | 36   | 33 | 27 |
|           | 2000               | 4  | 9   | 16  | 30        | 34         | 37   | 33 | 27 |
|           | 4000               | 3  | 8   | 14  | 29        | 33         | 39   | 33 | 27 |
|           | -4000              | 10 | 12  | 20  | 34        | 43         | 34   | 20 | 11 |
|           | -2000              | 8  | 11  | 18  | 34        | 40         | 35   | 22 | 13 |
| 24CS      | 0                  | 7  | 11  | 18  | 30        | 38         | 36   | 23 | 17 |
|           | 2000               | 5  | 11  | 18  | 26        | 36         | 37   | 24 | 20 |
|           | 4000               | 4  | 10  | 17  | 25        | 34         | 37   | 27 | 21 |
|           | -4000              | 11 | 16  | 22  | 36        | 38         | 28   | 19 | 11 |
|           | -2000              | 10 | 15  | 20  | 35        | 37         | 29   | 21 | 12 |
| 36CS      | 0                  | 10 | 15  | 20  | 35        | 37         | 30   | 22 | 15 |
|           | 2000               | 9  | 14  | 19  | 35        | 36         | 31   | 23 | 17 |
|           | 17                 | 8  | 13  | 18  | 33        | 35         | 32   | 24 | 18 |
|           | -4000              | 12 | 18  | 23  | 37        | 36         | 20   | 13 | 11 |
|           | -2000              | 11 | 17  | 21  | 36        | 35         | 22   | 14 | 12 |
| 48CS      | 0                  | 11 | 17  | 21  | 35        | 35         | 24   | 17 | 14 |
|           | 2000               | 10 | 16  | 20  | 34        | 35         | 26   | 20 | 16 |
|           | 4000               | 9  | 14  | 19  | 34        | 35         | 27   | 21 | 17 |
|           | -4000              | 13 | 20  | 25  | 38        | 33         | 16   | 11 | 10 |
|           | -2000              | 12 | 19  | 24  | 36        | 32         | 18   | 12 | 11 |
| 60CS      | 0                  | 12 | 18  | 24  | 36        | 32         | 21   | 15 | 13 |
|           | 2000               | 11 | 17  | 23  | 35        | 31         | 23   | 17 | 15 |
|           | 4000               | 10 | 15  | 22  | 35        | 31         | 24   | 18 | 16 |



|       | Duct Diameter, Inches   | 12  | 14  | 16  | 18  | 20  | 22  | 24  | 26   |
|-------|-------------------------|-----|-----|-----|-----|-----|-----|-----|------|
| Model | Silencer Length, Inches | 36  | 36  | 36  | 36  | 40  | 44  | 48  | 52   |
| cs    | Weight, lb.             | 74  | 85  | 105 | 120 | 135 | 150 | 165 | 185  |
|       |                         |     |     |     |     |     |     |     |      |
| Mada  | Duct Diameter, Inches   | 28  | 30  | 32  | 36  | 40  | 44  | 48  | 60   |
| Model | Silencer Length, Inches | 56  | 60  | 64  | 72  | 80  | 88  | 96  | 120  |
| CS    | Weight, lb.             | 200 | 305 | 420 | 530 | 640 | 820 | 990 | 1660 |

#### Table III: Aerodynamic Performance

| IAC Model                      | L/Ft         |      |      |      |      |      |      | Static | Pressu | re Drop, | i.w.g. |      |      |      |      |      |      |
|--------------------------------|--------------|------|------|------|------|------|------|--------|--------|----------|--------|------|------|------|------|------|------|
| cs                             | All<br>Sizes | 0.06 | 0.08 | 0.11 | 0.15 | 0.19 | 0.23 | 0.28   | 0.33   | 0.39     | 0.45   | 0.52 | 0.59 | 0.67 | 0.75 | 0.83 | 0.92 |
| Silencer Face<br>Velocity, fpm |              | 1000 | 1200 | 1400 | 1600 | 1800 | 2000 | 2200   | 2400   | 2600     | 2800   | 3000 | 3200 | 3400 | 3600 | 3800 | 4000 |

### Table IV: Self-Noise Power Levels, dB re: 10-12 Watts


|             | Octave Band                 | 1  | 2   | 3   | 4   | 5  | 6  | 7  | 8  |
|-------------|-----------------------------|----|-----|-----|-----|----|----|----|----|
| IAC Model   | Hz                          | 63 | 125 | 250 | 500 | 1K | 2K | 4K | 8K |
|             | Silencer Face Velocity, fpm |    |     |     |     |    |    |    |    |
|             | -3000                       | 57 | 58  | 58  | 57  | 56 | 57 | 56 | 52 |
|             | -2000                       | 50 | 49  | 51  | 49  | 46 | 47 | 45 | 39 |
| cs          | -1000                       | 38 | 34  | 39  | 35  | 29 | 30 | 26 | 20 |
| (all sizes) | 1000                        | 44 | 43  | 37  | 37  | 38 | 38 | 20 | 20 |
|             | 2000                        | 56 | 54  | 50  | 50  | 50 | 50 | 41 | 31 |
|             | 3000                        | 63 | 60  | 57  | 57  | 57 | 57 | 53 | 47 |

<sup>(+)</sup> Forward Flow / (-) Reverse Flow. Aero-acoustic performance data based on NVLAP accredited laboratory tests conducted in strict accordance with ASTM E477-99.

- Silencer Face Area is the cross-sectional area at the silencer entrance
- Face Velocity is the CFM of airflow divided by the Face Area (in sq. ft.)
- Pressure Drop for any velocity can be calculated from this equation:
   PD = (Actual FV/Catalog FV)2 x (Catalog PD)
- Self Noise values shown are for a four-square-foot face area silencer
- For each doubling of the face area add 3 dB to the self-noise values listed
- For each halving of the face area subtract 3 dB from the self-noise values listed
- Weights and measures are listed for limited number of available sizes

# Low Frequency Conic-Flow® Silencers Type: CL

# Forward & Reverse Flow Ratings



The IAC Type CL Conic-Flow Silencers have been rated with procedures certified in accordance with applicable portions of ASTM E477. All Dynamic Insertion Loss and Self-Noise Acoustic Performance Data were obtained in IAC's Aero-Acoustic Laboratory using the duct-to-room reverberant test facility with air flowing through the silencers.

### **Designating Silencers**

**Model:** 12 CL 36

Type: CL Diameter: 12" Length: 36"

Table I: Dynamic Insertion Loss (DIL) Ratings: Forward (+)/Reverse (-) Flow

|           | Octave Band        | 1  | 2   | 3   | 4         | 5          | 6    | 7  | 8  |
|-----------|--------------------|----|-----|-----|-----------|------------|------|----|----|
| IAC Model | Hz                 | 63 | 125 | 250 | 500       | 1K         | 2K   | 4K | 8K |
|           | Face Velocity, fpm |    |     | Dyn | amic Inse | rtion Loss | , dB |    |    |
|           | -4000              | 7  | 9   | 17  | 32        | 35         | 34   | 22 | 12 |
|           | -2000              | 4  | 8   | 16  | 31        | 34         | 34   | 24 | 13 |
| 12CL      | 0                  | 4  | 7   | 15  | 30        | 34         | 35   | 24 | 15 |
|           | 2000               | 4  | 6   | 13  | 29        | 34         | 36   | 24 | 16 |
|           | 4000               | 4  | 6   | 13  | 26        | 33         | 36   | 24 | 17 |
|           | -4000              | 7  | 9   | 16  | 28        | 35         | 21   | 17 | 12 |
|           | -2000              | 6  | 9   | 14  | 27        | 35         | 23   | 18 | 13 |
| 24CL      | 0                  | 6  | 9   | 14  | 27        | 35         | 24   | 20 | 16 |
|           | 2000               | 5  | 8   | 13  | 26        | 34         | 25   | 22 | 18 |
|           | 4000               | 4  | 8   | 13  | 25        | 34         | 26   | 22 | 18 |
|           | -4000              | 9  | 12  | 18  | 32        | 30         | 19   | 16 | 11 |
|           | -2000              | 8  | 12  | 17  | 32        | 29         | 20   | 17 | 12 |
| 36CL      | 0                  | 8  | 12  | 17  | 32        | 29         | 23   | 19 | 15 |
|           | 2000               | 7  | 11  | 16  | 31        | 29         | 25   | 20 | 17 |
|           | 17                 | 7  | 10  | 15  | 31        | 28         | 25   | 20 | 17 |
|           | -4000              | 10 | 15  | 21  | 34        | 30         | 17   | 13 | 10 |
|           | -2000              | 10 | 14  | 20  | 33        | 30         | 18   | 14 | 11 |
| 48CL      | 0                  | 10 | 14  | 19  | 33        | 30         | 20   | 16 | 14 |
|           | 2000               | 9  | 14  | 18  | 33        | 29         | 22   | 18 | 16 |
|           | 4000               | 8  | 12  | 17  | 33        | 28         | 22   | 18 | 17 |
|           | -4000              | 12 | 17  | 22  | 35        | 29         | 15   | 11 | 10 |
|           | -2000              | 11 | 17  | 21  | 35        | 29         | 16   | 12 | 11 |
| 60CL      | 0                  | 11 | 17  | 21  | 35        | 28         | 18   | 14 | 13 |
|           | 2000               | 11 | 16  | 20  | 35        | 27         | 20   | 16 | 15 |
|           | 4000               | 10 | 14  | 19  | 35        | 26         | 20   | 16 | 16 |



|       | Duct Diameter, Inches   | 12  | 14  | 16  | 18  | 20  | 22  | 24  | 26   |
|-------|-------------------------|-----|-----|-----|-----|-----|-----|-----|------|
| Model | Silencer Length, Inches | 36  | 36  | 36  | 36  | 40  | 44  | 48  | 52   |
| CL    | Weight, lb.             | 74  | 85  | 105 | 120 | 135 | 150 | 165 | 185  |
|       |                         |     |     |     |     |     |     |     |      |
| Madal | Duct Diameter, Inches   | 28  | 30  | 32  | 36  | 40  | 44  | 48  | 60   |
| Model | Silencer Length, Inches | 56  | 60  | 64  | 72  | 80  | 88  | 96  | 120  |
|       | Weight, lb.             | 200 | 305 | 420 | 530 | 640 | 820 | 990 | 1660 |

#### Table III: Aerodynamic Performance

| IAC Model                      | L/Ft         |      |      |      |      |      |      | Static | Pressu | re Drop, | i.w.g. |      |      |      |      |      |      |
|--------------------------------|--------------|------|------|------|------|------|------|--------|--------|----------|--------|------|------|------|------|------|------|
| CL                             | All<br>Sizes | 0.06 | 0.08 | 0.09 | 0.11 | 0.12 | 0.14 | 0.16   | 0.18   | 0.20     | 0.23   | 0.25 | 0.28 | 0.30 | 0.33 | 0.36 | 0.39 |
| Silencer Face<br>Velocity, fpm |              | 2000 | 2200 | 2400 | 2600 | 2800 | 3000 | 3200   | 3400   | 3600     | 3800   | 4000 | 4200 | 4400 | 4600 | 4800 | 5000 |

### Table IV: Self-Noise Power Levels, dB re: 10-12 Watts

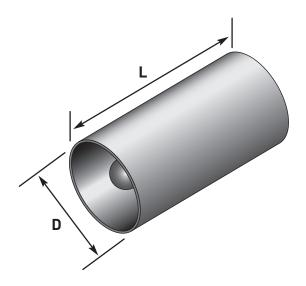
|             | Octave Band                 | 1  | 2   | 3   | 4   | 5  | 6  | 7  | 8  |
|-------------|-----------------------------|----|-----|-----|-----|----|----|----|----|
| IAC Model   | Hz                          | 63 | 125 | 250 | 500 | 1K | 2K | 4K | 8K |
|             | Silencer Face Velocity, fpm |    |     |     |     |    |    |    |    |
|             | -3000                       | 56 | 56  | 55  | 56  | 55 | 55 | 50 | 45 |
|             | -2000                       | 47 | 47  | 47  | 47  | 45 | 45 | 37 | 29 |
| CL          | -1000                       | 31 | 32  | 32  | 31  | 30 | 30 | 20 | 20 |
| (all sizes) | 1000                        | 39 | 35  | 32  | 32  | 30 | 25 | 20 | 20 |
|             | 2000                        | 52 | 48  | 46  | 46  | 45 | 42 | 39 | 25 |
|             | 3000                        | 60 | 56  | 54  | 54  | 53 | 52 | 50 | 40 |

<sup>(+)</sup> Forward Flow / (-) Reverse Flow. Aero-acoustic performance data based on NVLAP accredited laboratory tests conducted in strict accordance with ASTM E477-99.

- Silencer Face Area is the cross-sectional area at the silencer entrance
- Face Velocity is the CFM of airflow divided by the Face Area (in sq. ft.)
- Pressure Drop for any velocity can be calculated from this equation:
   PD = (Actual FV/Catalog FV)2 x (Catalog PD)
- Self Noise values shown are for a four-square-foot face area silencer
- For each doubling of the face area add 3 dB to the self-noise values listed
- For each halving of the face area subtract 3 dB from the self-noise values listed
- Weights and measures are listed for limited number of available sizes

# Low Frequency Conic-Flow® Silencers Type: NS

# Forward & Reverse Flow Ratings



The IAC Type NS Conic-Flow Silencers have been rated with procedures certified in accordance with applicable portions of ASTM E477. All Dynamic Insertion Loss and Self-Noise Acoustic Performance Data were obtained in IAC's Aero-Acoustic Laboratory using the duct-to-room reverberant test facility with air flowing through the silencers.

#### **Designating Silencers**

**Model:** 12 NS 36

Type: NS Diameter: 12" Length: 36"

Table I: Dynamic Insertion Loss (DIL) Ratings: Forward (+)/Reverse (-) Flow

|           | Octave Band        | 1  | 2   | 3   | 4         | 5          | 6    | 7  | 8  |
|-----------|--------------------|----|-----|-----|-----------|------------|------|----|----|
| IAC Model | Hz                 | 63 | 125 | 250 | 500       | 1K         | 2K   | 4K | 8K |
|           | Face Velocity, fpm |    |     | Dyn | amic Inse | rtion Loss | , dB |    |    |
|           | -4000              | 3  | 4   | 9   | 15        | 24         | 21   | 13 | 8  |
|           | -2000              | 3  | 4   | 9   | 14        | 24         | 21   | 13 | 8  |
| 12NS      | 0                  | 3  | 4   | 9   | 14        | 22         | 21   | 14 | 10 |
|           | 2000               | 3  | 4   | 9   | 14        | 19         | 21   | 14 | 12 |
|           | 4000               | 3  | 4   | 9   | 14        | 17         | 21   | 14 | 12 |
|           | -4000              | 4  | 11  | 16  | 22        | 25         | 19   | 11 | 10 |
|           | -2000              | 4  | 10  | 15  | 20        | 24         | 21   | 12 | 11 |
| 24NS      | 0                  | 4  | 10  | 15  | 19        | 24         | 21   | 12 | 12 |
|           | 2000               | 4  | 10  | 14  | 18        | 23         | 21   | 12 | 12 |
|           | 4000               | 4  | 9   | 13  | 17        | 23         | 21   | 12 | 12 |
|           | -4000              | 6  | 13  | 17  | 23        | 23         | 15   | 10 | 8  |
|           | -2000              | 6  | 13  | 17  | 22        | 23         | 16   | 11 | 9  |
| 36NS      | 0                  | 6  | 13  | 17  | 21        | 23         | 17   | 11 | 10 |
|           | 2000               | 6  | 13  | 17  | 20        | 22         | 17   | 11 | 10 |
|           | 4000               | 6  | 12  | 16  | 19        | 22         | 17   | 11 | 10 |
|           | -4000              | 7  | 15  | 19  | 25        | 22         | 11   | 9  | 7  |
|           | -2000              | 7  | 15  | 19  | 23        | 20         | 12   | 10 | 8  |
| 48NS      | 0                  | 7  | 15  | 19  | 23        | 20         | 12   | 10 | 8  |
|           | 2000               | 7  | 15  | 19  | 23        | 20         | 12   | 10 | 8  |
|           | 4000               | 7  | 15  | 19  | 22        | 20         | 12   | 10 | 8  |
|           | -4000              | 10 | 17  | 21  | 23        | 19         | 8    | 7  | 6  |
|           | -2000              | 10 | 17  | 20  | 23        | 18         | 9    | 8  | 7  |
| 60NS      | 0                  | 10 | 17  | 20  | 23        | 18         | 10   | 9  | 8  |
|           | 2000               | 10 | 17  | 20  | 22        | 17         | 10   | 9  | 8  |
|           | 4000               | 9  | 16  | 19  | 22        | 17         | 10   | 10 | 9  |



|       | Duct Diameter, Inches   | 12  | 14  | 16  | 18  | 20  | 22  | 24  | 26   |
|-------|-------------------------|-----|-----|-----|-----|-----|-----|-----|------|
| Model | Silencer Length, Inches | 40  | 46  | 52  | 58  | 64  | 72  | 78  | 84   |
| NS    | Weight, lb.             | 40  | 55  | 75  | 95  | 110 | 125 | 140 | 200  |
|       |                         |     |     |     |     |     |     |     |      |
| M     | Duct Diameter, Inches   | 28  | 30  | 32  | 36  | 40  | 44  | 48  | 60   |
| Model | Silencer Length, Inches | 90  | 98  | 104 | 118 | 130 | 144 | 156 | 196  |
| NS    | Weight, lb.             | 255 | 310 | 365 | 425 | 480 | 565 | 650 | 1640 |

#### Table III: Aerodynamic Performance

| IAC Model                      | L/Ft         |      |      |      |      |      |      | Static | Pressu | re Drop, | i.w.g. |      |      |      |      |      |      |
|--------------------------------|--------------|------|------|------|------|------|------|--------|--------|----------|--------|------|------|------|------|------|------|
| NS                             | All<br>Sizes | 0.05 | 0.08 | 0.10 | 0.13 | 0.17 | 0.21 | 0.25   | 0.30   | 0.36     | 0.41   | 0.47 | 0.54 | 0.61 | 0.68 | 0.76 | 0.84 |
| Silencer Face<br>Velocity, fpm |              | 1000 | 1200 | 1400 | 1600 | 1800 | 2000 | 2200   | 2400   | 2600     | 2800   | 3000 | 3200 | 3400 | 3600 | 3800 | 4000 |

### Table IV: Self-Noise Power Levels, dB re: 10-12 Watts

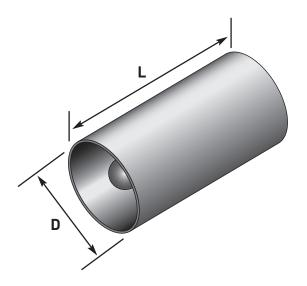
|             | Octave Band                 | 1  | 2   | 3   | 4   | 5  | 6  | 7  | 8  |
|-------------|-----------------------------|----|-----|-----|-----|----|----|----|----|
| IAC Model   | Hz                          | 63 | 125 | 250 | 500 | 1K | 2K | 4K | 8K |
|             | Silencer Face Velocity, fpm |    |     |     |     |    |    |    |    |
|             | -3000                       | 59 | 56  | 55  | 57  | 57 | 59 | 55 | 50 |
|             | -2000                       | 51 | 48  | 47  | 48  | 49 | 51 | 44 | 36 |
| NS          | -1000                       | 37 | 34  | 33  | 33  | 35 | 38 | 26 | 20 |
| (all sizes) | 1000                        | 44 | 37  | 33  | 32  | 35 | 31 | 20 | 20 |
|             | 2000                        | 56 | 48  | 45  | 45  | 47 | 46 | 38 | 28 |
|             | 3000                        | 63 | 54  | 52  | 53  | 54 | 55 | 50 | 43 |

<sup>(+)</sup> Forward Flow / (-) Reverse Flow. Aero-acoustic performance data based on NVLAP accredited laboratory tests conducted in strict accordance with ASTM E477-99.

- Silencer Face Area is the cross-sectional area at the silencer entrance
- Face Velocity is the CFM of airflow divided by the Face Area (in sq. ft.)
- Pressure Drop for any velocity can be calculated from this equation:
   PD = (Actual FV/Catalog FV)2 x (Catalog PD)
- Self Noise values shown are for a four-square-foot face area silencer
- For each doubling of the face area add 3 dB to the self-noise values listed
- For each halving of the face area subtract 3 dB from the self-noise values listed
- Weights and measures are listed for limited number of available sizes

# Low Frequency Conic-Flow® Silencers Type: NL

# Forward & Reverse Flow Ratings



The IAC Type NL Conic-Flow Silencers have been rated with procedures certified in accordance with applicable portions of ASTM E477. All Dynamic Insertion Loss and Self-Noise Acoustic Performance Data were obtained in IAC's Aero-Acoustic Laboratory using the duct-to-room reverberant test facility with air flowing through the silencers.

### **Designating Silencers**

**Model:** 12 NL 36

Type: NL Diameter: 12" Length: 36"

Table I: Dynamic Insertion Loss (DIL) Ratings: Forward (+)/Reverse (-) Flow

|           | Octave Band        | 1  | 2   | 3   | 4         | 5          | 6    | 7  | 8  |
|-----------|--------------------|----|-----|-----|-----------|------------|------|----|----|
| IAC Model | Hz                 | 63 | 125 | 250 | 500       | 1K         | 2K   | 4K | 8K |
|           | Face Velocity, fpm |    |     | Dyn | amic Inse | rtion Loss | , dB |    |    |
|           | -4000              | 2  | 5   | 10  | 11        | 17         | 15   | 9  | 8  |
|           | -2000              | 1  | 3   | 9   | 11        | 16         | 15   | 9  | 9  |
| 12NL      | 0                  | 1  | 3   | 9   | 11        | 16         | 15   | 10 | 10 |
|           | 2000               | 1  | 3   | 9   | 11        | 15         | 15   | 10 | 10 |
|           | 4000               | 1  | 3   | 8   | 10        | 14         | 15   | 10 | 10 |
|           | -4000              | 5  | 11  | 14  | 17        | 18         | 14   | 10 | 8  |
|           | -2000              | 3  | 10  | 12  | 16        | 17         | 14   | 10 | 9  |
| 24NL      | 0                  | 3  | 10  | 12  | 16        | 17         | 14   | 11 | 10 |
|           | 2000               | 3  | 9   | 11  | 15        | 16         | 14   | 11 | 10 |
|           | 4000               | 3  | 9   | 11  | 15        | 16         | 14   | 11 | 10 |
|           | -4000              | 6  | 12  | 16  | 18        | 16         | 12   | 9  | 6  |
|           | -2000              | 4  | 11  | 14  | 17        | 15         | 12   | 9  | 7  |
| 36NL      | 0                  | 4  | 11  | 14  | 17        | 15         | 12   | 10 | 8  |
|           | 2000               | 4  | 10  | 13  | 16        | 15         | 12   | 10 | 8  |
|           | 4000               | 4  | 10  | 13  | 16        | 15         | 13   | 11 | 8  |
|           | -4000              | 8  | 13  | 18  | 17        | 14         | 10   | 8  | 4  |
|           | -2000              | 5  | 11  | 16  | 16        | 14         | 10   | 9  | 6  |
| 48NL      | 0                  | 5  | 11  | 16  | 16        | 14         | 11   | 9  | 7  |
|           | 2000               | 5  | 11  | 15  | 15        | 14         | 11   | 9  | 7  |
|           | 4000               | 5  | 11  | 15  | 15        | 14         | 11   | 10 | 7  |
|           | -4000              | 10 | 14  | 18  | 17        | 11         | 9    | 6  | 4  |
|           | -2000              | 7  | 13  | 16  | 16        | 11         | 9    | 7  | 5  |
| 60NL      | 0                  | 7  | 13  | 16  | 16        | 11         | 10   | 7  | 6  |
|           | 2000               | 7  | 13  | 15  | 15        | 11         | 10   | 7  | 6  |
|           | 4000               | 7  | 13  | 15  | 15        | 11         | 10   | 8  | 7  |



|       | Duct Diameter, Inches   | 12  | 14  | 16  | 18  | 20  | 22  | 24  | 26   |
|-------|-------------------------|-----|-----|-----|-----|-----|-----|-----|------|
| Model | Silencer Length, Inches | 40  | 46  | 52  | 58  | 64  | 72  | 78  | 84   |
| NL    | Weight, lb.             | 40  | 55  | 75  | 95  | 110 | 125 | 140 | 200  |
|       |                         |     |     |     |     |     |     |     |      |
| M     | Duct Diameter, Inches   | 28  | 30  | 32  | 36  | 40  | 44  | 48  | 60   |
| Model | Silencer Length, Inches | 90  | 98  | 104 | 118 | 130 | 144 | 156 | 196  |
| NL    | Weight, lb.             | 255 | 310 | 365 | 425 | 480 | 565 | 650 | 1640 |

#### Table III: Aerodynamic Performance

| IAC Model                      | L/Ft         | Static Pressure Drop, i.w.g. |      |      |      |      |      |      |      |      |      |      |      |      |      |      |      |
|--------------------------------|--------------|------------------------------|------|------|------|------|------|------|------|------|------|------|------|------|------|------|------|
| NL                             | All<br>Sizes | 0.11                         | 0.13 | 0.15 | 0.18 | 0.21 | 0.24 | 0.27 | 0.30 | 0.34 | 0.38 | 0.42 | 0.46 | 0.51 | 0.56 | 0.61 | 0.66 |
| Silencer Face<br>Velocity, fpm |              | 2000                         | 2200 | 2400 | 2600 | 2800 | 3000 | 3200 | 3400 | 3600 | 3800 | 4000 | 4200 | 4400 | 4600 | 4800 | 5000 |

### Table IV: Self-Noise Power Levels, dB re: 10-12 Watts

|             | Octave Band                 | 1  | 2   | 3   | 4   | 5  | 6  | 7  | 8  |
|-------------|-----------------------------|----|-----|-----|-----|----|----|----|----|
| IAC Model   | Hz                          | 63 | 125 | 250 | 500 | 1K | 2K | 4K | 8K |
|             | Silencer Face Velocity, fpm |    |     |     |     |    |    |    |    |
|             | -3000                       | 60 | 59  | 59  | 58  | 59 | 58 | 53 | 43 |
|             | -2000                       | 53 | 51  | 51  | 51  | 51 | 50 | 41 | 32 |
| NL          | -1000                       | 40 | 38  | 38  | 38  | 38 | 36 | 20 | 20 |
| (all sizes) | 1000                        | 39 | 35  | 32  | 32  | 30 | 25 | 21 | 20 |
|             | 2000                        | 52 | 48  | 46  | 46  | 45 | 42 | 39 | 26 |
|             | 3000                        | 59 | 56  | 54  | 54  | 53 | 52 | 50 | 40 |

<sup>(+)</sup> Forward Flow / (-) Reverse Flow. Aero-acoustic performance data based on NVLAP accredited laboratory tests conducted in strict accordance with ASTM E477-99.

- Silencer Face Area is the cross-sectional area at the silencer entrance
- Face Velocity is the CFM of airflow divided by the Face Area (in sq. ft.)
- Pressure Drop for any velocity can be calculated from this equation:
   PD = (Actual FV/Catalog FV)2 x (Catalog PD)
- Self Noise values shown are for a four-square-foot face area silencer
- For each doubling of the face area add 3 dB to the self-noise values listed
- For each halving of the face area subtract 3 dB from the self-noise values listed
- Weights and measures are listed for limited number of available sizes